9th Croatian-Slovenian-Serbian Symposium on Zeolites



PROCEEDINGS

Editors Ivona Nuić Matjaž Mazaj Aleksandra Daković

Zagreb, 2021



Statue of Grgur Ninski (Bishop Gregory of Nin), Split, sculpted by Ivan Meštrović. Gregory of Nin, 10th-century Croatian bishop who defended the usage of old Croatian language in liturgical services instead of Latin. According to tradition, after rubbing his big toe, your wish will come true...

Front-page: Panoramic view of historic old town of Split (the palace of Diocletian), waterfront, West coast and Marjan hill

www.zeolit.hr

Proceedings of the 9th Croatian-Slovenian-Serbian Symposium on Zeolites Proceedings of the 9th Slovenian-Serbian-Croatian Symposium on Zeolites Proceedings of the 9th Serbian-Croatian-Slovenian Symposium on Zeolites

> Abbreviated title: Proc. Croat.-Slov.-Serb. Symp. Zeolites

ISSN 2584-3176

Publisher Croatian Zeolite Association (CROZA)

Editors

Ivona Nuić Matjaž Mazaj Aleksandra Daković

Zagreb, 2021

PROCEEDINGS OF THE 9th CROATIAN-SLOVENIAN-SERBIAN SYMPOSIUM ON ZEOLITES

September 23-25, 2021 Split, Croatia

Organizers CROATIAN ZEOLITE ASSOCIATION SLOVENIAN ZEOLITE ASSOCIATION SERBIAN ZEOLITE ASSOCIATION

Under the auspices of Federation of European Zeolite Association (FEZA)

Publisher: Croatian Zeolite Association, Bijenička 54, 10000 Zagreb, Croatia Proceedings publication frequency: every two years

All articles in the Proceedings were reviewed.

Organizing Committee

Chairs:

Assis. Prof. Ivona Nuić, Faculty of Chemistry and Technology, Split, Croatia Prof. Jasna Hrenović, Faculty of Science, Zagreb, Croatia

Members:

Prof. Nediljka Vukojević Medvidović, Faculty of Chemistry and Technology, Split, Croatia Prof. Marina Trgo, Faculty of Chemistry and Technology, Split, Croatia Assis. Prof. Mario Nikola Mužek, Faculty of Chemistry and Technology, Split, Croatia Prof. Sandra Svilović, Faculty of Chemistry and Technology, Split, Croatia PhD Josip Bronić, Ruđer Bošković Institute, Zagreb, Croatia Prof. Nataša Zabukovec Logar, National Institute of Chemistry, Ljubljana, Slovenia Prof. Nataša Novak Tušar, National Institute of Chemistry, Ljubljana, Slovenia Assis. Prof. Jelena Dikić, Innovation Center of the Faculty of Technology and Metallurgy, Belgrade, Serbia

Assoc. Prof. Vladislav Rac, Faculty of Agriculture, Belgrade, Serbia

Scientific and Program Committee

Prof. Darko Tibljaš, Faculty of Science, Zagreb, Croatia
Assoc. Prof. Tomislav Ivanković, Faculty of Science, Zagreb, Croatia
PhD Tatjana Antonić Jelić, Ruđer Bošković Institute, Zagreb, Croatia
PhD Sanja Bosnar, Ruđer Bošković Institute, Zagreb, Croatia
Prof. Vesna Tomašić, Faculty of Chemical Engineering and Technology, Zagreb, Croatia
Prof. Xuesen Du, Chongqing University, China
Prof. Qiang Wang, Beijing Forestry University, China
PhD Matjaž Mazaj, National Institute of Chemistry, Ljubljana, Slovenia
PhD Petar Djinović, National Institute of Chemistry, Ljubljana, Slovenia
PhD Andraž Krajnc, National Institute for Technology of Nuclear and Other Mineral Raw
Materials, Belgrade, Serbia
Prof. Ljiljana Damjanović-Vasilić, Faculty of Physical Chemistry, Belgrade, Serbia
Prof. Vladimir Simić, Faculty of Mining and Geology, Belgrade, Serbia

9th Croatian-Slovenian-Serbian Symposium on Zeolites

23rd-25th September 2021, Split, Croatia

Time	Thursday, 23. 09. 2021	Time	Friday, 24. 09. 2021	Time	Saturday, 25. 09. 2021	
8:30-9:00	Registration					
9:00-9:30	Opening					
	chair Bronić		chair Rakić		chair Vukojević Medvidović	
9:30-10:15	PL Mintova	9:00-9:45	PL Giordano	9:00-9:45	PL Migliori	
10:15-10:45	IL Byrne	9:45-10:15	IL Žerjav	9:45-10:15	IL Ugrina	
		10:15-10:30	OP Kalebić	10:15-10:30	OP Labtim d.o.o.	
10:45-11:15	Coffee break	10:30-11:00	Coffee break	10:30-10:45	CP Jasika d.o.o.	
	chair Novak Tušar		chair Bosnar	10:45-11:00	CP Alumina d.o.o.	
11:15-11:20	CP Labtim d.o.o.	11:00-11:15	OP Hrenović	- 11:00-11:15	Closing remarks and	
11:20-11:35	OP Bosnar	11:15-11:30	OP Ivanković	- 11:00-11:15	Coffee break 🛛 😇	
11:35-11:50	OP Škrjanc	11:30-11:45	OP Dikić			
11:50-12:05	OP Medak	11:45-12:00	OP Vukojević Medvidović			
12:05-12:20	OP Palčić	12:00-12:15	OP Vukojević Medvidović			
12:20-12:35	OP Rac	12:15-12:30	OP Mužek			
		12:30-12:45	OP Nuić	1		
12:35-14:00	Lunch	12:45-14:00	Lunch	1		
	chair Zabukovec Logar					
14:00-14:45	PL Valtchev					

14:45-15:15	IL Markiv			
15:15-15:30	OP Vu			
15:30-15:45	Coffee break			
	chair Trgo			
15:45-16:00	OP Stojanović			
16:00-16:15	OP Pavlović			
16:15-16:30	OP Smiljanić			PL = plenary lecture
16:30-16:45	OP Dimitrijević	16:00-18:00	Diocletian Palace walking tour	IL = invited lecture
16:45-17:00	OP Novaković	19:00-	Conference dinner	OP = oral presentation
17:00-17:15	OP Dib			CP = company presentation

CONTENTS

Plenary lecture: Opportunities in defects engineering and healing in zeolites	1
Izabel C. Medeiros-Costa, Eddy Dib, Nikolai Nesterenko, Jean-Pierre Dath, Jean-Pierre Gilson, <u>Svetlana Mintova</u>	
<i>Invited lecture</i> : Examining zeolitic imidazolate frameworks (ZIFs) for ethanol adsorption	2
Ciara Byrne	
Synthesis and characterization of boron modified zeolite with MFI structure	6
Sanja Bosnar, Vladislav Rac, Ljiljana Damjanović-Vasilić, Vladimir Pavlović, Steva Lević, Josip Bronić, Vesna Rakić	
Green synthesis of ZIF-90 and its mixed metal analogues	10
<u>Aljaž Škrjanc,</u> Ciara Byrne, Matjaž Mazaj, Nataša Zabukovec Logar	
Effect of metal cations in FAU type zeolite on acid sites	14
Glorija Medak, Josip Bronić, Andreas Puškarić, Nina Popov	
Distribution of Al sites in SSZ-13 zeolites	18
Katarina Kopljar, Karen Janella Ardila Fierro, Andraž Krajnc, Matjaž Mazaj, <u>Ana</u> <u>Palčić</u>	
Fe and Ce exchanged ZSM-5 zeolites as electrocatalysts for ORR and OER reactions	22
Jadranka Milikić, Biljana Šljukić, Ivana Stojković Simatović, Ljiljana Damjanović- Vasilić, Srna Stojanović, <u>Vladislav Rac</u> , Vesna Rakić	
Plenary lecture: Past and future of zeolite materials	26
Valentin Valtchev	
Invited lecture: The durability properties of concrete incorporating zeolitic tuff	27
Zinoviy Blikharskyy, Khrystyna Sobol, <u>Taras Markiv</u> , Oksana Pozniak, Wojciech Franus	
Ni/ZSM-5 as efficient catalyst for the selective hydrogenation of levulinic acid	31
to γ-valerolactone in vapor phase	
<u>Hue-Tong Vu</u> , Andrii Kostyniuk, Petar Djinović, Miha Grilc, Blaž Likozar, Nataša Zabukovec Logar, Nataša Novak Tušar	
Photocatalysis of bisphenol A in aqueous solution by zeolite/titania composites	35
Srna Stojanović, Vladislav Rac, Vesna Rakić, Ljiljana Damjanović-Vasilić	
Photocatalytic removal of dyes from wastewater under solar lights by natural clinoptilolite from different regions	39
<u>Jelena Pavlović</u> , Andraž Šuligoj, Nevenka Rajić	

Composites of phillipsite-rich tuff and surfactant – their characterization and stability	43
Danijela Smiljanić, Aleksandra Daković, Milica Spasojević, Milena Obradović, Marija Marković, Alessio Langella, Bruno de Gennaro	
Removal of arsenic(III) oxyanions from wastewater using aminosilane- modified natural and synthetic zeolite	47
Jelena Dimitrijević, Jelena Petrović, Dragana Milošević, Jelena Dikić, Sanja Jevtić	
ZSM-5 as sorbent for removal of linuron from water	51
Ivana Mihajlović, Ali Hgeig, <u>Mladenka Novaković</u> , Nevena Živančev, Maja Petrović	
Silanol networks in zeolites investigated with solid-state NMR	55
<u>Eddy Dib</u> , Izabel C. Medeiros-Costa, Georgi Vayssilov, Hristiyan Aleksandrov, Svetlana Mintova	
Characterization of metal species in metal-modified hierarchical mordenite	59
Ivana Landripet, Marko Robić, Andreas Puškarić, Josip Bronić	
<i>Plenary lecture:</i> Zeolite template carbon performances in catalitic and adsorption applications	63
Girolamo Giordano	
<i>Invited lecture:</i> The height of the Schottky barrier versus the photocatalytic activity of TiO ₂ +Au composites under visible-light illumination	64
<u>Gregor Žerjav</u> , Albin Pintar	
The efficiency of natural clinoptilolite for ciprofloxacin removal from aqueous media	68
<u>Barbara Kalebić</u> , Jelena Pavlović, Jelena Dikić, Aleksander Rečnik, Nikola Škoro, Nevenka Rajić	
Does bacterial surface hydrophobicity level influence their immobilization onto natural zeolite?	72
Jasna Hrenović, Darko Tibljaš, Svjetlana Dekić Rozman, Tomislav Ivanković	
Natural zeolite as a tool for modelling bacterial biofilm development in static conditions	75
Tomislav Ivanković, Katarina Rotim, Jasna Hrenović	
Preparation and antibacterial activity of composites based on thymol/carvacrol and clinoptilolite	79
<u>Jelena Dikić</u> , Ivana Lukić, Jelena Pajnik, Jelena Pavlović, Jasna Hrenović, Nevenka Rajić	
Comparison of coagulation and electrocoagulation with addition of natural zeolite for treatment of biowaste compost leachate	83

<u>Nediljka Vukojević Medvidović</u> , Ladislav Vrsalović, Ivona Jukić, Ana-Maria Šunjić	
Analysis of Bohart-Adams model equations for description of adsorption in fixed bed-column	87
Nediljka Vukojević Medvidović, Sandra Svilović	
Equilibrium study of copper ions adsorption on the natural clinoptilolite-rich zeolitic tuff	91
Mario Nikola Mužek, Anđela Čović, Anita Bašić, Sandra Svilović	
Prediction of zeolite barrier capability in treatment of groundwater polluted by Pb, Cd and Zn	95
Ivona Nuić, Matea Šušnjara, Marina Trgo, Nediljka Vukojević Medvidović, Marin Ugrina	
Plenary lecture: Zeolite surface passivation: "Core-shell" systems from synthesis to catalytic applications	99
Massimo Migliori	
<i>Invited lecture:</i> Environmental-friendly modified natural zeolites as sorbents for <i>in situ</i> remediation of mercury-contaminated soil in Idrija region, Slovenia	100
Marin Ugrina, Teja Čeru, Ivona Nuić, Marina Trgo, Aleksandra Daković	
Authors index	104

Boris Subotić: 75th anniversary of life and 52 years of scientific work

Dr. sc. Boris Subotić is a retired senior scientist at the Ruđer Bošković Institute. He is a well-known and internationally recognized scientist in the field of microporous and mesoporous materials, especially zeolites.

Dr. sc. Boris Subotić was born on December 02, 1946. in Dugo Selo, near Zagreb, Croatia. He achieved the BS degree at the Faculty of Science. University of Zagreb, and was employed in the Laboratory for Colloid Chemisty of the Ruđer Bošković Institute in 1969. In 1976 he obtained the Ph.D degree in Chemistry at the Ruđer Bošković Institute and the University of Zagreb. In 1988 he became a co-founder and member of the Laboratory for the Synthesis of New Materials, and from 1995 to 2011 he was the head of the same laboratory. He was also a member of the Institute's Scientific Council for a long time, and from 2005 to 2009 he was a member of director's advisory team and President of the Institute's Commission for Innovation. He was also cofounder of the Croatian Zeolite Association and the first president of the Association.

During his long scientific work, he established the research of zeolites at the



Dr. sc. Boris Subotić

Bošković Ruđer Institute (synthesis, characterization and application) with а special emphasis to investigation of mechanisms crystallization of and transformation of zeolites. In this context, he established theoretical basis of the model of autocatalytic nucleation of zeolites, and together with co-workers, experimentally validity proved and significance of the model. In the meantime, together with the coworkers, he developed the model of crystallization of based zeolites on the population balance theory, including all relevant subprocesses (mechanism and kinetics of precipitation amorphous aluminosilicate precursor, its dissolution as well as nucleation and crystal growth of zeolites). The results of more recent investigations showed that crystallization of zeolites in heterogeneous systems (aluminosilicate hydrogels) occur via formation/transformation of three different

alumino-silicate precursors (gel, worm-like particles and condensed aggregates), and that crucial importance in the process of crystallization play core-shell the nanoprecursors (3-20 nm in size) formed at the very early stage of the crystallization process. For this reason his very recent and present investigations are focused on the investigation of chemical and structural properties of the core (amorphous silica)@shell (TAA-polysilicates) and their influence on the course of crystallization and properties of products (zeolites).

Besides the main directions of investigation, dr. Boris Subotić and co-workers also studied solution-mediated transformations of thermodynamically less stable types of zeolites (mainly zeolite A) and some other materials (orthombic barium fluoride) to more stable (zeolite ones P. hydroxysodalite, cubic zeolite P), thermodynamics and kinetics of exchange of cations from solution with the host ions from zeolites. mechanochemical transformations of zeolites to amorphous phase, hightemperature transformations of zeolites, amorphous aluminosilicates to ceramics, etc.

Dr. sc. Boris Subotić is still very active scientist publishing regularly in prestigious world's journals.

He has published more than two hundred scientific papers, and between them more than hundred are included in Web of Science Core Collection. The number of citations of dr. sc. Boris Subotić is about 3000, and his h-index is 29. He is the author of five chapters in books and four patents. He has been the supervisor of one postdoctoral fellowship, ten PhD thesis and four master's theses.

Also for a great contribution in establishing of cooperation with many scientists, what is, in addition to scientific results, nice way to enrich knowledge of our and world's culture and art. We wish him many years of good health and fruitful work.

Congratulations are joined by the Slovenian Zeolite Association and the Serbian Zeolite Association.

Tatjana Antonić Jelić (Croatian Zeolite Association)

THE EFFICIENCY OF NATURAL CLINOPTILOLITE FOR CIPROFLOXACIN REMOVAL FROM AQUEOUS MEDIA

Barbara Kalebić¹, Jelena Pavlović², Jelena Dikić², Aleksander Rečnik³, Nikola Škoro⁴, Nevenka Rajić¹

¹Faculty of Technology and Metallurgy, University og Belgrade, Karnegijeva 4, 11120 Belgrade, Serbia
²Innovation Centre of Faculty of Technology and Metallurgy, University of Belgrade, Karnegijeva 4, 11120 Belgrade, Serbia
³Jožef Stefan Institute, Jamova cesta 39, 1000 Ljubljana, Slovenia
⁴Institute of Physics, University of Belgrade, Pregrevica 118, 11080 Belgrade, Serbia

E-mail: bkalebic@tmf.bg.ac.rs

ABSTRACT

Adsorption of the antibiotic ciprofloxacin (CIP) from an aqueous solution by calciumrich clinoptilolite (CLI) was investigated. Obtained results showed that natural CLI possesses a high adsorption efficiency in the removal of CIP at 283, 288 and 293 K and at pH= 5. Adsorption kinetics studied for the initial CIP concentrations of 15–75 mg dm⁻³ follow Lagergren's pseudo-second order equation and the adsorption is best represented by the Langmuir model. The adsorption mechanism involves strong electrostatic interactions between aluminosilicate lattice of CLI and the cationic form of CIP accompanied by an ion-exchange reaction. The CIP saturated CLI was successfully regenerated by a cold atmospheric pressure plasma treatment.

Key words: clinoptilolite, ciprofloxacin, adsorption, plasma treatment.

INTRODUCTION

The use of antibiotics in both human and veterinary medicine is constantly increasing, while water pollution by these organics is generally poorly regulated. Antibiotics present in water media have different adverse effects on environment as well as human health. They belong to organic micropollutants (OMPs) and cannot be efficiently removed from water by conventional water treatment processes. Consequently, it is of great importance to find acceptable alternative technologies for their removal from water.

CIP is widely applied antibiotic for treatment of both human and animal bacterial infections because of its excellent activity against Gram-positive and Gram-negative bacteria. Thus, it has been found in wastewater effluents in concentrations from ng to mg dm⁻³, with extremely high concentration of up to 50 mg dm⁻³ near drug manufacturing plants [1]. Moreover, due to the CIP zwitterionic nature, the charge is strongly pH dependent.

CLI is the most abundant natural zeolite. It has been extensively studied for adsorption of inorganic pollutants from water [2,3]. Reports on usability of CLI in pharmaceuticals removal are rather scarce [4]. This could be explained by the fact that adsorption of these organics has mostly been found as an irreversible process.

This study shows an excellent adsorption efficiency of CLI in CIP removal from water media. Spent adsorbent is recovered by cold atmospheric pressure plasma treatment which is novel method in regeneration of mineral adsorbents.

EXPERIMENTAL

Clinoptilolite-rich zeolitic tuff (Z) obtained from the deposit Slanci (near Belgrade, Serbia) was used as a starting material. Rietveld analysis showed that Z contains CLI as the major mineral phase (> 80 wt.%), quartz (< 7.5 wt.%) and feldspar (< 13 wt.%). The cation exchange capacity (CEC) of the CLI determined by a standard procedure was 162 mmol $M^+/100$

g. The particle size used in the experiments was in the range of 0.063-0.125 mm for which previous experiments showed that it is optimal one.

Characterization: Rigaku SmartLab diffractometer with CuK α radiation ($\lambda = 1.54178$ Å) was used for analysis of the mineral phases present in the samples. The PXRD patterns were recorded in the 2θ range 5–65°. Elemental analysis of the CLI phase was determined by a Carl Zeiss SupraTM 3VP field-emission gun scanning electron microscope (FEG-SEM) equipped with EDS detector with INCA Energy system for quantification of elements. A simultaneous thermogravimetric (TGA) and differential thermal analysis (DTA) was performed using a SDT Q-600 instrument (TA Instruments). The specific surface areas and porosity characteristics were determined by N₂ adsorption isothermally at -196 °C, using a Micrometrics ASAP 2020, and the specific surface area of sample (S_{BET}) was calculated according to the BET method. The zeta potential of CLI was measured by a Zetasizer NanoZS90 (Malvern Instruments Ltd., UK).

Adsorption tests: The adsorption tests were performed by a batch method. The adsorption capacity was studied for different initial CIP concentration (15, 25 50 and 75 mg dm⁻³) and temperatures (283, 288 and 293 K) at pH= 5. About 0.2 g of the zeolite was suspended in 50,0 cm³ of the certain concentration of CIP solution and left under shaking in a thermostated water bath from 5 to 60 min. Solid phase was recovered by centrifugation and the CIP concentration in filtrate was measured by an UV-VIS spectrophotometer (Perkin Elmer Lambda 365) at λ = 278 nm according to a standard procedure [5].

Adsorbent regeneration: A surface dielectric barrier discharge (SDBD) source with a segmented electrode operating in air for 20 min was used for plasma treatment of the spent CLI.

RESULTS AND DISCUSSION

The PXRD pattern (Figure 1) showed that CLI was the main mineral phase. Diffractions at $2\theta = 26.6^{\circ}$ and 27.1° correspond to the presence of quartz and feldspar, respectively, which are major sattelite phase [6].

Elemental analysis of CLI showed that the Si/Al molar ratio is 5.03 which is the common value for natural clinoptilolite. Furthermore, the specific surface area (S_{BET}) was 23.57 m² g⁻¹ which is in accordance with reported values for S_{BET} (usually in the range 15–40 m² g⁻¹).

Zeta potential measurements showed that CLI has a negatively charged surface in the whole range of pH values (Figure 2).

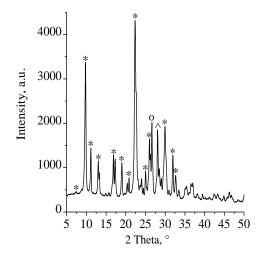


Figure 1. PXRD patterns of CLI (* - clinoptilolite, $^{\circ}$ - quartz and ^ - feldspar).

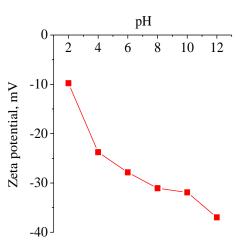


Figure 2. pH dependence of surface charging of CLI.

Since CIP molecule mainly exists as a zwitterion at neutral pH with a shift towards positively charged species at pH < 5.9 and towards anionic form at pH > 8.9, the pH of the solution strongly affects its adsorption performance [7]. Study of dependence of the adsorption capacity with pH showed that the best results can be obtained at pH= 5 (not shown). Accordingly, all experiments were done at pH= 5. Adsorption isotherms were studied at 283, 288 and 293 K. The equilibrium data were analysed by several empirical adsorption isotherm models [8]. Among the two-parameter models the Langmuir model gave the best results. The CIP uptake onto CLI increases rather sharply in the first 10 min for all studied temperatures and initial CIP concentrations. More than 80% of the maximum adsorption capacity was achieved in this 10 min period, indicating fast adsorption kinetics.

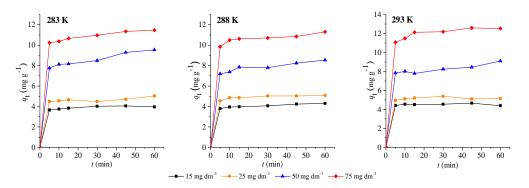


Figure 4. Adsorption kinetics for CIP on CLI for different temperatures; q_t is the amount of the adsorbed CIP (mg per 1 g of adsorbent) after time *t*.

Two reaction-based kinetic models were applied in order to describe the adsorption experimental data (Figure 4). Satisfactory fits were obtained only by the Lagergren's pseudo-second-order kinetic model (Table 1). Moreover, to investigate the influence of intra-particle diffusion on the CIP adsorption, the data were further processed by the Weber-Morris mass transfer model [9]. This did not result in agreement with experimental data suggesting that the intra-particle diffusion is not present in the adsorption.

C_0 , mg CIP dm ⁻³	CLI			
	<i>T</i> , K	k_2 , g mg ⁻¹ min ⁻¹	$q_{ m e},{ m mg~g^{-1}}$	R^2
	283	0.3393	4.09	0.9999
15	288	0.2490	4.28	0.9998
	293	0.2275	4.82	0.9996
	283	0.1896	4.90	0.9988
25	288	0.2900	5.13	0.9999
	293	0.4011	5.24	0.9995
	283	0.0436	9.78	0.9983
50	288	0.0703	8.63	0.9991
	293	0.0714	8.94	0.9989
	283	0.0868	11.58	0.9997
75	288	0.0886	11.28	0.9991
	293	0.0443	13.27	0.9982

Table 1. Rate constants for Lagergren's pseudo-second order kinetic model for the CIP adsorption on CLI (R^2 is the correlation coefficient of the linear regression).

 C_0 – initial CIP solution concentration (mg dm⁻³); k_2 – pseudo-second-order rate constant, g mg⁻¹ min⁻¹; q_e – adsorption capacity, mg g⁻¹.

Regeneration of the adsorbent. The CIP adsorption onto CLI includes an ion exchange reaction at the CLI surface (results are not shown) which is irreversible (results are not shown). Since the adsorbent reusability is the most important issue for the operational cost of wastewater treatment based on the adsorption, we tested cold atmospheric pressure plasma for regeneration of the spent CLI. The results showed that more than 90% of the initial adsorbent capacity can be recovered in five cycles by the plasma treatment (Figure 5). This recommends cold plasma treatment as an environmentally friendly method suitable for the recycling of CIP saturated CLI.

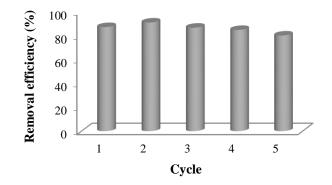


Figure 5. CLI removal efficiency through 5 adsorption cycles (C_0 = 25 mg dm⁻³; solid:liquid= 1:100; pH= 5; *T*= 21 °C).

CONCLUSION

The study shows that cost effective and environmentally friendly natural clinoptilolite can be a promising adsorbent for the removal of antibiotic ciprofloxacin from water media. The spent clinoptilolite can be successfully regenerated by cold atmospheric pressure plasma treatment.

ACKNOWLEDGEMENTS

The research is supported by EU Horizon 2020, Nowelties project MSCA-ITN-2018 - innovative training network (Joint PhD Laboratory for New Materials and Inventive Water Treatment Technologies. Harnessing resources effectively through innovation) [grant number 812880].

REFERENCES

- [1] S. Rashit, D. Sarkar, E.J. Elzinga, P. Punamiya and R. Datta, *J. Hazard. Mater.* 2013, **246-247**, 221-226.
- [2] D. Stojaković, J. Milenković, N. Daneu and N. Rajić, *Clays Clay Miner*. 2011, 59, 277-285.
- [3] N. Rajić, D. Stojanović, M. Jovanović, N. Zabukovec Logar, M. Mazaj and V. Kaučič, *Appl. Surf. Sci.* 2010, **257**, 1524-1532.
- [4] B. Muir, M. Wołowiec, T. Bajda, P. Nowak and P. Czupryński, Mineralogia, 2017, 48, 145–156.
- [5] S. Neveed and N. Waheed, *Mintage J. Pharm. Med. Sci.* 2014, **3**, 10-13.
- [6] H.B.I. Hawash, E. Chmielewska, Z. Netriová, J. Majzlan, H. Pálková, and R. Sokolík, *J. Environ. Chem. Eng.* 2018, **6**, 6489–6503.
- [7] N. Genç and E.C. Dogan, *Desalin. Water Treat.* 2013, **53**, 1–9.
- [8] K. Vijayaraghavan and Y. Yun, *Biotechnol. Adv.* 2008, 26, 266-291.
- [9] W. J. Weber Jr and J.C. Morris, in *Advances in Water Pollution Research*, Pergamon Press, New York, 1962, 231-266.